

## **2021 SMP/SHIP National Conference** Virtual Meeting • Part Two-August 10-12, 2021

# Strengthening Aging Services Across Cultures

Elana Kieffer, Acting Director, Center for Healthy Aging, The New York Academy of Medicine

Shefy Simon, Project Officer, ACL OHIC

August 10th at 3pm

## **Older Adults' Equity Collaborative**







## **Agenda**

- Alphabet Soup: NYAM, OAEC & TARC
- Overview of TARCs and minority aging populations
- Financial impact of aging minority populations
- OAEC's collective work
- Where to find more information



## **NYAM's Center for Healthy Aging**




NYAM works to improve the health and well-being of current and future aging populations.

#### Our goals are to:

- Increase social, physical, and economic participation
- Improve perceptions of well-being, quality of life, and autonomy
- Maximize functional ability and minimize activity limitations
- Deliver better care and services

# Older Adults' Equity Collaborative (OAEC)





## **Question #1**

How much do you think that race/ethnicity/SOGI (sexual orientation and gender identity) impacts your clients in navigating Medicare?

1 ------10 Minimal impact Major impact

Enter your response in chat.

### **MHP Salud**



https://mhpsalud.org/

# **Key traits of older Hispanic/Latino adults**

Numbers: 4.2 million (2017) → 19.9 million (2060)

Diversity: 20+ countries of origin

Language: 73% of all Latinos speak Spanish at home

Immigration: Trauma/Mixed-status families/Fear of government and benefits

Resources: <a href="https://acl.gov/sites/default/files/Aging%20and%20Disability%20in%20America/2018HA">https://acl.gov/sites/default/files/Aging%20and%20Disability%20in%20America/2018HA</a> OAProfile.pdf

https://www.pewresearch.org/fact-tank/2017/10/31/use-of-spanish-declines-among-latinos-in-major-u-s-metros/



## **National Asian Pacific Center on Aging**



https://napca.org/



## Key traits of older AAPI adults

Numbers: 4% of the US population and 20% of the AAPI population/ will increase by 145% from 2010 to 2030

Diversity: 50+ unique cultural and racial identities

Language: 100 spoken languages

Immigration: 80% are foreign-born, often have restricted access to LTSS, health care, benefits, housing, and transportation.

Resources: U.S. Census Bureau, 2010 Census / U.S. Census Bureau, 2009-2011 ACS, 3-Year Estimates

https://www.napca.org/wp-content/uploads/2017/10/NAPCA-The-Emerging-Needs-of-AAPI-Older-Adults\_Final-Report\_Feb2017.pdf

## **National Indian Council on Aging**



https://www.nicoa.org/

## **Key traits of older American Indian and Alaska Native adults**


Numbers: 568,611 age 65+ (almost half of whom identify as fully American Indian or Alaska Native) / concentrated in OK, AZ, CA, NM, NC, and TX

Diversity: 574 federally recognized tribes and 60 state recognized tribes

Decision making: Tribal self governance means that tribes can decide for themselves how to implement and participate in programs for elders and caregivers, and tribal approval is necessary

Resources: <a href="https://acl.gov/sites/default/files/Aging%20and%20Disability%20in%20America/2018AIAN\_OAProfile.pdf">https://acl.gov/sites/default/files/Aging%20and%20Disability%20in%20America/2018AIAN\_OAProfile.pdf</a>

# National Caucus and Center for Black Aging



https://ncba-aging.org/

# **Key traits of older African-American adults**

Numbers: African Americans make up 9% of the older population, and by 2060 it will be 13%

Kinship families: 35% are responsible for raising grandchildren

Caregiving while working: Most caregivers also work, and report at least one negative impact on their work due to their caregiving role

Resources: https://acl.gov/sites/default/files/Aging%20and%20Disability%20in%20America/2018AA OAProfile.pdf

# SAGE: Advocacy and Services for LGBT Elders



https://www.sageusa.org/

## Key traits of older LGBT adults

Numbers: Estimated 3 million LGBT adults age 50+, projected to increase to 7 million in 2030

Income: One-third of LGBT elders live at or below 200% of the federal poverty level.

Family Structure: 2x as likely to live alone / 4x less likely to have children

Discrimination: Two-thirds have experienced victimization at least three times in their lives, and more than half report being discriminated against in employment and/or housing.

Note on Medicare coverage: Medicare now covers gender reassignment or gender confirmation surgeries on a case-by-case basis.

Resources: <a href="https://www.lgbtagingcenter.org/resources/pdfs/SAGE%20LGBT%20Aging%20Final%20R2.pdf">https://www.lgbtagingcenter.org/resources/pdfs/SAGE%20LGBT%20Aging%20Final%20R2.pdf</a>

# Financial strain on minority aging populations

Figure 2: Poverty Rates Among Minority Women and Men, Age 65+

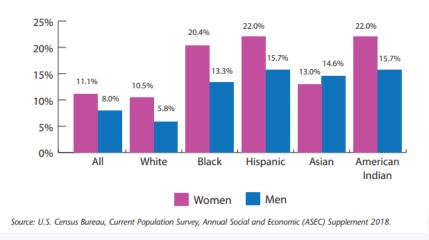


Figure 3: Percentage of Men and Women Age 65+ Receiving Income from a Pension or Retirement Savings Account

60%
50%
40%
38%
40%
27%
20%
23%
26%
40%
10%
All White Black Hispanic Asian

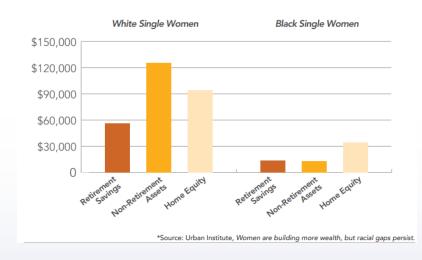
Women Men

Source: U.S. Census Bureau, Current Population Survey, Annual Social and Economic (ASEC) Supplement 2018.

## Additional strain of living alone

Figure 6: Poverty Rates of Hispanic and Black Women Age 65+ Those Living Alone are More Likely to be Poor 50% 43% 42% 40% 30% 22% 20% 20% 10% 0% Women 65+ Living Alone Women 65+ Hispanic Black Source: U.S. Census Bureau, Current Population Survey, 2018

#### Select Assets of Single Women (2016)\*



## **Question #2**

## Which sociodemographic factor do you think **most** affects access to Medicare?

#### Examples include:

- Level of income
- Limited English proficiency
- Education level

Enter your response in chat.

## **OAEC Projects**

## NICOA's Recommendations to the Family Caregiving Advisory Council (FCAC)

#### Awareness and Outreach

- Caregivers may not identify as caregivers
- Raise the community's awareness with educational events, broad national media campaigns, video stories focused on AI/AN caregivers, public service announcements
- Creative approaches will be needed in delivering messages because some caregivers may not be reachable via the internet

#### Partners in Healthcare

 Train healthcare workers, IHS, CHRs, Veterans Administration to provide educational resources to caregivers when they accompany patient to appointments

appointments

Train CHRs to focus a portion as we'll need to do some education





Access April 2021 materials and recording <a href="here">here</a>



### **COVID-19 Efforts**

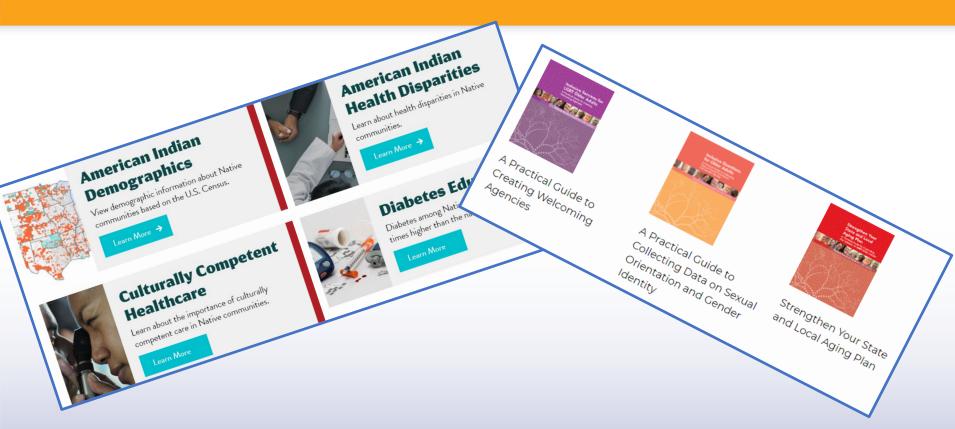




https://ncba-aging.org/covid-19-vaccine-registration/

https://www.napca.org/covid-vaccine-info/

## TARC RESOURCE LIBRARIES



https://www.nyam.org/center-healthy-aging/research/oaec-resource-library/

## www.oaecresourcelibrary.org





## Thank you!

Elana Kieffer, MBA

ekieffer@nyam.org

@AgeFriendlyNYC





# Cultural Competency: Tools and Resources from ACL

**Shefy Simon, Project Officer** 





# Executive Order on Advancing Racial Equity

- Defines equity and underserved populations
- Outlines process to Advance Equity in Federal Government
  - Identify Methods to Assess Equity
  - Conducting an Equity Assessment in Federal Agencies
    - OHIC National Center for Benefits Outreach and Enrollment (NCBOE) grantee, NCOA, selected for assessment
  - Allocating Federal Resources to Advance Fairness and Opportunity
  - Promoting Equitable Delivery of Government Benefits and Opportunities
  - Engagement with Members of Underserved Communities
  - Establishing an Equitable Data Working Group

### Latest Resources and Tools from ACL


## Cultural Competency Resource Guide

- Status
- What's Inside?
  - Purpose: to assist in the identification of vulnerable populations within your service areas; to inform your work; to provide tools and resources
  - Disparities ImpactStatement



## Demographic Data Script

- What is it: An optional script for counselors to use when collecting demographic data
- How to use it: Use as a tool during counselor training/directly use while counseling beneficiaries
- Where can I find it: Housed in center resource libraries



## Thank you!